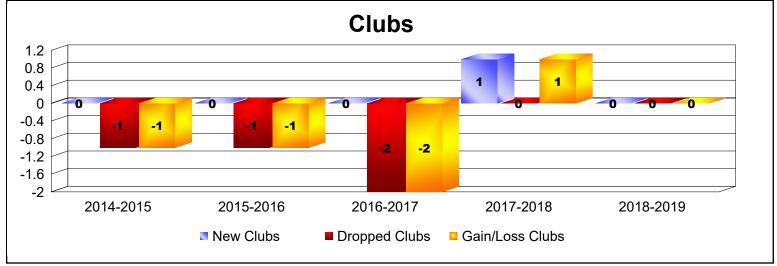
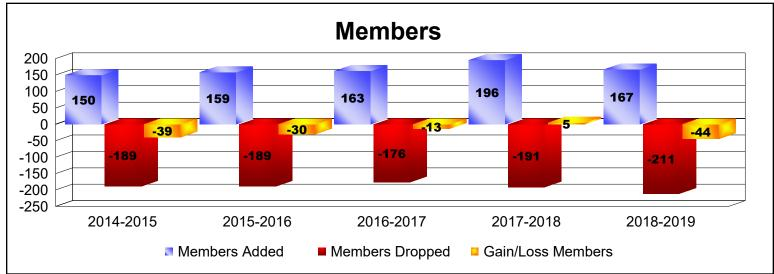
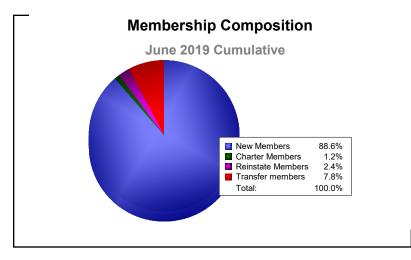
District 33 S

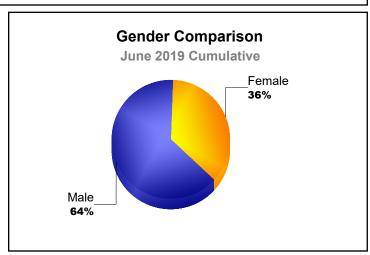
As of June 2019 Cumulative

Year	New Clubs	Dropped Clubs	Gain/ Loss Clubs	New Members	Charter Members	Reinstate Members	Transfer Members	Total Member Added	Total Members Dropped	Gain/ Loss Members
2014-2015	0	-1	-1	137	1	4	8	150	-189	-39
2015-2016	0	-1	-1	141	1	8	9	159	-189	-30
2016-2017	0	-2	-2	137	1	13	12	163	-176	-13
2017-2018	1	0	1	157	23	6	10	196	-191	5
2018-2019	0	0	0	148	2	4	13	167	-211	-44
Average	0	-1	-1	144	6	7	10	167	-191	-24









MBR0065 Page 1 of 1 10/23/2019 1:29:18PM